

2022-V1.0-1220 Specifications

AC-DC Din Rail Mounted Power Supply MIS-75 Series, 75W

FUAN ELECTRONICS

No. 545 Museum Road Yangzhou, Jiangsu China 225009 Tel: 86 (514) 8279 1592 Fax: 86 (514) 8769 3159 2022

AC-DC Din Rail Mountable Power Supply MIS-75 SERIES, SINGLE PHASE INPUT

Features

- 3 Year Warranty
- Universal Input 90~264Vac
- 100% Full Load Burn-in Test
- Cooling by Free Air Convection
- All Round Protections: Short Circuit, Over Voltage, Over Current, Over Temperature
- LED Indicator for DC Power On
- LED Indicator for DC Low
- Built-in DC OK relay contact
- 150% peak load capability
- Built-in active PFC function

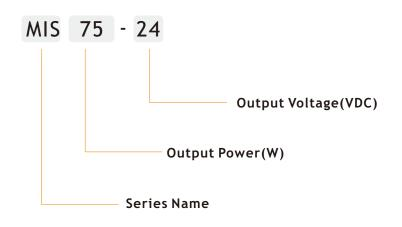
Applications

- Process Control
- Factory Automation



- Traffic & Transportation System
- Other Industrial Applications

Electrical





FUAN ELECTRONICS www.pairuigroup.com Page:1/17

Electrical

Part Number	umber Nominal Output Output Ripple					Certificate	
	Input Voltage	Voltage	Current	(Typ.)	Min	Тур	
MIS75-12	90-264VAC	12V	6.3A	100mV p-p	86%	89%	CE, UL, CB, UKCA, TUV, SAA
MIS75-24	90-264VAC	24V	3.2A	100mV p-p	86%	89 %	CE, UL, CB, UKCA, TUV, SAA
MIS75-48	90-264VAC	48V	1.6A	1 20mV p-p	87%	90%	CE, UL, CB, UKCA, TUV, SAA

NOTE:

1. The ripple values are measured at 20MHz of bandwidth by using a 12'' twisted pair-wire terminated with 0.1uF & 47uF parallel capacitor under ambient temperature 25°C at rated input voltage and rated load;

2. The efficiency values are measured under ambient temperature 25° C at rated input voltage and rated load.



INPUT

PARAMETER	CONDITIONS	MIN	ТҮР	MAX	UNITS	
Input voltage		90		264	Vac	
Input frequency		47		63	Hz	
Power factor	Full load, Vin=115Vac Full load, Vin=230Vac		0.96 0.93			
Input current	Full load, Vin=115Vac Full load, Vin=230Vac		1.4 0.85		A A	
	Cold start, Vin=115Vac30Cold start, Vin=230Vac50				A A	
Inrush current	 This product is built in inrush limiting circuit to protect the circuit from surge current damages when the power is turned on. Malfunction can occur by repeating the input voltage on and off rapidly. Therefore, sufficient interval should be given between turning on and off the power; To avoid connecting the switch or fuse to input terminal(outside of the power supply), more consideration should be given when selecting the parts that can endure the inrush current 					
Stand-by power consumption	Vin=230Vac			2	W	



<u>OUTPUT</u>

PARAMETER	CONDITIONS	MIN TYP MAX	UNITS			
Output voltage accuracy		±1	%			
	MIS75-12 MIS75-24 MIS75-48	12-14 24-28 48-55	V V V			
Output voltage adjustment range	Output voltage can be adjusted within above range by V-ADJ. variable resistance inside of the power supply. When output voltage exceeds the range, the power supply will be in failure or get into over voltage protection mode. To avoid the case that the output voltage is higher than rated voltage, output current should be used under rated current					
Minimum load		0	A			
Line regulation	Vin from 100Vac to 240Vac	±0.5	%			
Load regulation	Vout from min. to max.	±1	%			
Turn-on delay time	Full load, Vin=115Vac	Vin=115Vac 500				
Hold up time	Full load, Vin=115Vac	20	ms			
Rise time	Full load, Vin=115/230Vac	60	ms			



Protection

	L				
Short circuit	Shut off output voltage, the power supply will recover after the power is turned on again				
Over voltage	MIS75-12: over voltage protection value 15-17V MIS75-24: over voltage protection value 28-32V MIS75-48: over voltage protection value 60-65V				
	 (1) When output voltage exceeds above over voltage protection value or reversal voltage occurs, the protection will be started and the output voltage will be cut off in order to protect the power supply; (2) The power supply will recover after the power is turned on again 				
Over load	Normally works within 110 ~ 150% rated output power for more than 3 seconds and then shut down o/p voltage, re-powr on to recover				
	150 ~ 170% rated power, constant current limiting with auto-recovery within 3 seconds, and then shut down o/p voltage after 3 seconds, re-powr on to recover				
Over temperature	Over temperature protection value: 100±10°C				
	 (1) When the ambient temperature exceeds above over temperature protection value, the protection will be started and the output voltage will be cut off in order to protect the power supply; (2) The power supply will recover after the power is turned on again 				



Environment

PARAMETER	CONDITIONS	MIN	ТҮР	MAX	UNITS	
Ambient operating temperature	Startup at rated voltage	-30		+70	°C	
Operating relative humidity	Non condensing	20		95	%	
Storage temperature	Humidity 5 ~ 95% RH		+85	°C		
MTBF	1800K hrs min.					
DC-OK led	LED(Green) DC OK LED light will be ON when the power supply is properly operated					
DC-Low led	LED(Red) DC Low LED light will be ON: (1) when output voltage is below 85%(±2.5%) from the rated output voltage; (2) when get over voltage, over current, over temperature and short circuit fault					
Cooling	Free air convection					
Mounting method	Vertical					
Dimension(W x H x D)	30.0 x 130.0 x 125.0mm (1.18 x 5.12 x 4.92inch)					
Weight	570g					
Packing	18pcs/12.0kg/0.7cuft/carton Carton size 620 x 260 x 175mm(LxWxH)					



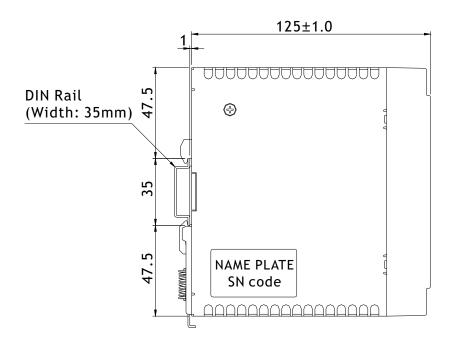
Safety/EMC

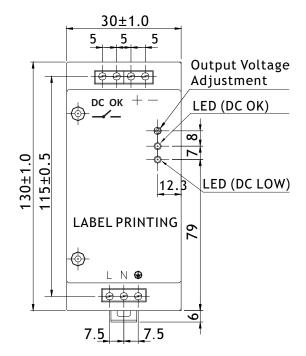
WITHSTAND VOLTAGE	I/P-O/P:3KVAC I/P-FG:2KVAC O/P-FG:0.5KVAC
Insulation resistance	I/P-O/P, I/P-FG, O/P-FG:>100M Ohms / 500VDC / 25°C/ 70% RH
SAFETY STANDARDS	Ul508, TUV BS EN/EN62368-1, AS/NZS 62368.1, EAC TPTC 004 approved, design refer to GL;(meet BS EN/EN60204-1)
EMC EMISSION	Compliance to BS EN/EN55032 (CISPR32). BS EN/EN61204-3 Class B, BS EN/EN61000-3-2,-3, EAC TP TC 020
EMC IMMUNITY	Compliance to BS EN/EN61000-4-2,3,4,5,6,8,11, BS EN/EN55035, BS EN/EN61000-6-2 (BS EN/EN50082-2), BS EN/EN61204-3, heavy industry level, EAC TP TC 020, SEMI F47 approved

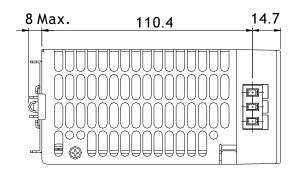
NOTE: Unless otherwise specified, all the above parameters are measured at ambient temperature of $25\,^\circ$ C , rated load and Vin=115/230Vac.



<u>Mechanical</u>



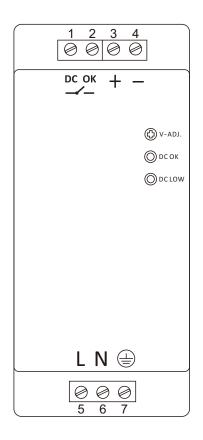




Unit: mm Tolerance: ±1.0



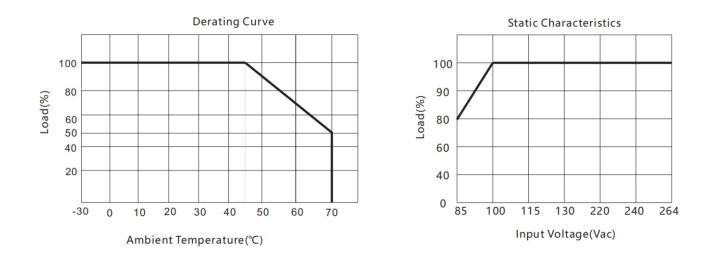
<u>Mechanical</u>



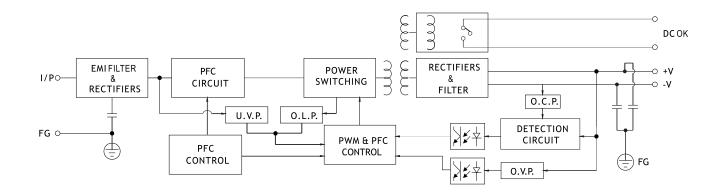
Marking	No.	Assignment	
рс ок	1	Delay Cantact	
+	3	DC(+) Output Terminal	
-	4	DC(-) Output Terminal	
L	5	AC(L) Input Terminal	
N	6	AC(N) Input Terminal	
	7	AC Grounding Terminal	
V-ADJ.	/	DC Output voltage adjustment trimmer	
DC ОК	/	DC Output OK indication LED(Green)	
DC LOW	/	DC Output Low indication LED(Red)	



Electrical Curve




Block Diagram





Package

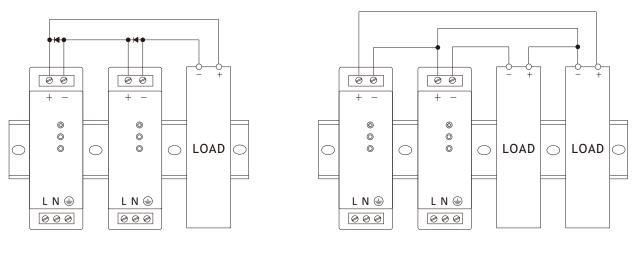


L 620 x W 260 x H 185mm

SERIES	QTY/BOX	QTY/CARTON	NET WEIGHT	GROSS WEIGHT	VOLUME
MIS-75	1 piece	18 boxes	10.3kg/carton	12.0kg/carton	0.7cuft/carton



1. Series Operation



Series Operation A

Series Operation B

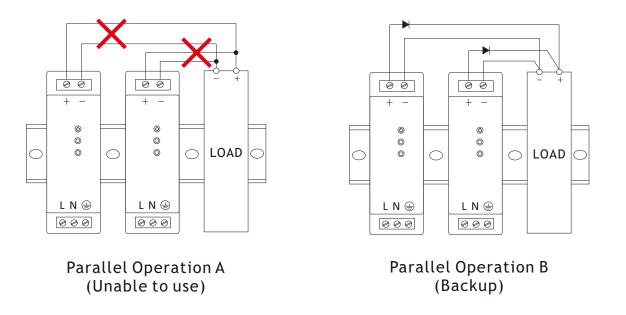
Note:

1. Series operation can be connected as shown in above;

2. Load current should be less than the current value of the product with the lowest output current specified at the product specification with the power supply at series connection.



2. Parallel Operation



Note:

1. Parallel operation should be composed with the same products, while the connection should be as shown as "Parallel operation B";

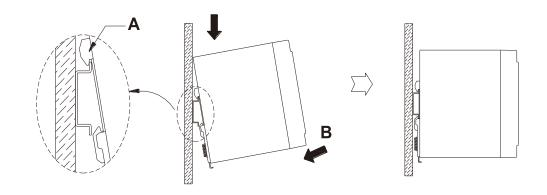
2. In parallel operation B, current capacity cannot be increased, while it should be used for backup only. Moreover, diode that is to be added during parallel operation should be selected after considering it's voltage drop, output voltage and current capacity.



3. Mounting Method

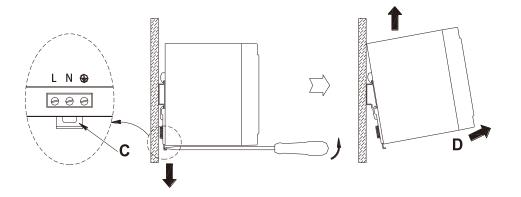
(1) How to fix

Firstly hang A part on the top of Rail as shown in below, then push the power supply into B direction to fix it.



(2) How to remove

Remove the power supply to D direction, pulling C part by using tools, such as a screwdriver, to downward direction.

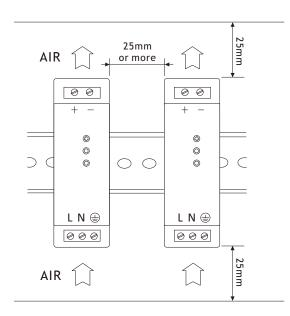




3. Mounting Method

(3) Mounting Spacing

Mounting method should be considered with airflow. Leave enough space between the units when several units are mounted together. Forced air cooling makes protection against heat better.





4. Cautions

(1) Please confirm if the capacity of the product is suitable for your intended application before putting it in use;

(2) Only the rated input voltage specified on the product should be used;

(3) Only the wires with rated capacity should be connected to this product, as allowable voltage and current is varied according to each type of wire;

(4) Ground terminal of the power supply must be grounded before use to prevent electric shock or electromaganetic interference;

(5) Be cautions to keep the product clean as foreign matter near the input & output terminal or inside if the product could cause series damages;

(6) If a fuse installed in the product blows off, the product should experience damages not only to the fuse but also to other parts as well. Therefore, the product is to be required for maintenance work from customer service department as well as replacement of the fuse;

(7) Due to constant leakage current flows within the product, extra caution should be made if multiple number of products are used connecting to each other as total leakage current c-ould be amounted beyond the capacity;

(8) Be sure to avoid any physical contact with the product since some of the parts inside of the product are being functioned at high voltage, which could cause serious electric shock;

(9) For the purpose of safety as well as reliability of the product, please avoid using the product at the following sites:

- A place near water or fire
- A place with high room temperature and poor ventilation
- A place with a presence of foreign subject or dust
- A place near volatile or flammable compounds
- A place with high humidity
- A place vulnerable for vibration or shock

(10) Do not inspect or repair the product while the power is applied;

(11) Unauthorized modification should be avoided in order to prevent series injury or physical loss due to any malfunction;

(12) In case of power outage while in operation, be sure to turn off the power supply.



5. Warranty

(1) Repair service will be provided for free upon any mechanical, technical or functional defects during the guaranteed warranty, however, any defects or malfunction due to international infliction or negligence by customers will be repaired at the customer's expense;

(2) Guaranteed warranty of the product runs for 3 years, while appearance and specification of the product is subject for change without any prior notification for the purpose of quality improvement of the product.

